SILENT-100 Series





Range of axial extractors with airflow rates of 95 m³/h, for connection to 100 mm diameter circular ducting. Motor mounted on silent-elastic-blocks which absorb the vibrations and allow offering very low noise level. All the fans are manufactured from injection moulded plastic, fitted with automatic shutter and single phase 230V-50Hz, class B low consumption motor equipped with thermal overload protection. All the fans are class II insulation, IP45 rated and suitable to operate with air temperature up to 40°C.











WATER PROTECTED!

ENERGY EFFICIENT!



Back draft shutter

To prevent air entry and limit heat leakage when the extractor is not operating. It opens due to the pressure of the air.



Silent-blocks

Quiet operation

Motor mounted on "Silent-elastic-block" to prevent vibration and noise transmission.



In usual extract fans the vibrations are transmitted to the surrounding areas while in SILENT extractor fans the vibrations are absorbed by the Silent Blocks.



CHAMPAGNE version.

GOLD version.

The SILENT-100 Series can be supplied with an aesthetical SILVER, CHAMPAGNE or GOLD front grille.

SILVER version.



USUAL EXTRACTOR

SILENT-100 Series



MODEL FEATURES

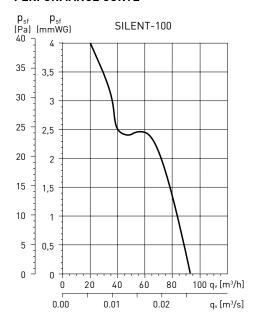
| | CZ | CRZ | CRIZ | CHZ | CHZ VISUAL | CDZ | CZ 12V |
|------------------------------------|------|------|------|------|---------------|-----|--------|
| PILOT LIGHT | • | • | • | • | • | • | • |
| BACKDRAFT SHUTTER | • | • | • | • | • | • | • |
| ADJUSTABLE RUN-ON-TIMER (1-30 MIN) | | • | | • | • | • | * |
| AUTOMATIC TIMER | | | • | | | | |
| ADJUSTABLE HUMIDISTAT | | | | • | • | | |
| DETECTOR MOVEMENT | | | | | | • | |
| BALL BEARINGS | • | • | • | • | • | • | • |
| WIRING DIAGRAM** | 2, 3 | 4, 5 | 4, 5 | 1, 4 | 1, 4 | 1 | 6 |

TECHNICAL CHARACTERISTICS

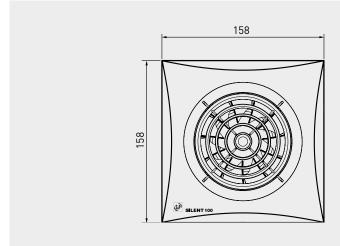
| Model | Speed (rpm) | Abs. power at free discharge (W) | Voltage (V) 50 Hz | Sound pressure level* (dB(A)) | Airflow at free discharge (m³/h) | Insulation/ IP | Ø duct (mm) | Weight (kg) |
|----------------|----------------|----------------------------------|-------------------------|--|---|-------------------|-------------------|----------------|
| SILENT-100 | 2400 | 8 | 230 | 26,5 | 95 | Class II / IP45 | 100 | 0,57 |
| SILENT-100 12V | 2320 | 13 | 12 | 26,5 | 95 | Class III / IP57 | 100 | 0,57 |

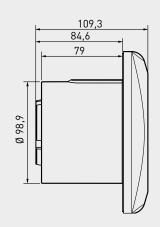
^{*} Sound pressure level measured at 3 m at free air conditions.

PERFORMANCE CURVE



DIMENSIONS (mm)







GSA-100 Flexible aluminium ducting.



GRA-75 Aluminium exterior grille.



WALL KIT Fixed shutter and telescopic duct. (200 to 420 m).



CX-80/125 Worm drive ducting clip.



PER-100W Back draft shutter.



WINDOW KIT 100 Accessory to allow SILENT-100 in a window.

^{*} Using CT-12/14R transformer. ** See section of Wiring Diagrams.

SILENT-100 models with special functions



SILENT-100 CZ 12V White color version
SILENT-100 CZ SILVER 12V Version with a silver color front grille







Model SELV (Safety Extra Low Voltage). Specially designed to operate within the shower or bath volume with total safety. They are rated 12V, Class III and IP57.

SILENT-100 12V must be wired to a safety isolating **Transformer CT-12/14** which must be located out of the reach of the water spray or person using a bath or shower. The transformer is IP21, class II insulation and protected by fuse. Also available, **Transformer CT12/14 R**, supplied with adjustable run-on-timer between 1 to 30 minutes.

KIT SILENT-100 CZ 12V + CT

Kit integrated by an extractor SILENT-100 CZ 12V and a safety isolating transformer CT-12/14.

SILENT-100 CDZ





Model provided with a PIR (passive infra-red) detector. The unit starts automatically when a movement is detected within a maximum distance of 4 meters from the fan. They are also fitted with an adjustable "run on" timer, from 1 to 30 minutes, to allow the fan continues operating after the initiation of the movement detection.

SILENT-100 CHZ VISUAL





Models provided with an electronic humidistat which can be adjusted to 60, 70, 80 or 90% HR using a key situated on the front grille. Four luminous indicators show the desired level of humidity. The extractor operates automatically when the humidity level in the room is higher than the set level. The extractor will stop automatically when the humidity drops below the selected level and after the selected period set on the adjustable timer [1 and 30 minutes].

SILENT-100 ECOWATT Series







KIT SILENT-100 12VDC ECOWATT + CT-12/6.

Range of axial extractors with airflow rates of 95 m³/h, high-performance, low consumption Brushless motors, for connection to 100 mm diameter circular ducting. Motor mounted on silent-elastic-blocks which absorb the vibrations and allow offering very low noise level. All the fans are manufactured from injection moulded plastic, fitted with automatic shutter and single phase 230V-50/60Hz, low consumption motor equipped with thermal overload protection. All the fans are class II insulation, IP45 rated and suitable to operate with air temperature up to 40°C. With consumption of only 5W, the SILENT ECOWATT series extractors are especially recommended toilets, bathrooms and installations where the extractor will require long working hours resulting in a considerable reduction in energy costs.













SILENT-100 12VDC ECOWATT + CT-12/6

Kit made up of SILENT-100 12VDC ECOWATT fan, fitted with 12VDC brushless motor and designed for operation at SELV, and a transformer CT-12/6.



Back draft shutter

To prevent air entry and limit heat leakage when the extractor is not operating. It opens due to the pressure of the air.



Silent-blocks

Quiet operation

Motor mounted on "Silent-elastic-block" to prevent vibration and noise transmission.



SILENT-100 ECOWATT

In usual extract fans the vibrations are transmitted to the surrounding areas while in SILENT extractor fans the vibrations are absorbed by the Silent Blocks.

SILENT-100 ECOWATT Series



MODEL FEATURES

| | CZ | CRZ | CHZ | CDZ |
|-------------------------|------|------|------|-----|
| DC MOTOR | • | • | • | • |
| PILOT LIGHT | • | • | • | • |
| BACKDRAFT SHUTTER | • | • | • | • |
| ADJUSTABLE RUN-ON-TIMER | | • | • | • |
| ADJUSTABLE HUMIDISTAT | | | • | |
| DETECTOR MOVEMENT | | | | • |
| WIRING DIAGRAM* | 2, 3 | 4, 5 | 1, 4 | 1 |

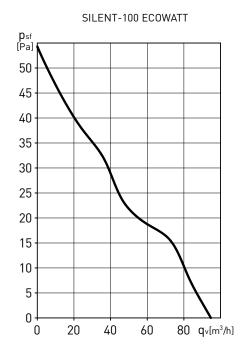
^{*} See section of Wiring Diagrams.

TECHNICAL CHARACTERISTICS

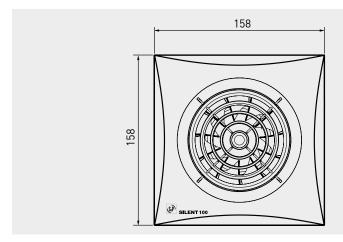
| Model | Speed (rpm) | Abs. power at free discharge (W) | Voltage (V) 50/60 Hz | Sound pressure level* (dB(A)) | Airflow at free discharge (m³/h) | Insulation/ IP | Ø Duct (mm) | Weight (kg) |
|---------------------------------|----------------|---|----------------------------|--|---|---------------------------------------|-------------------|----------------|
| SILENT-100 ECOWATT | 2100 | 5 | 230 | 26,5 | 95 | Class II / IP45 | 100 | 0,57 |
| KIT SILENT-100 12VDC ECOWATT | 2300 | 6 | 230 | 26,5 | 95 | Class III / IP57 Class II / IP21** | 100 | 0,57/0,48** |

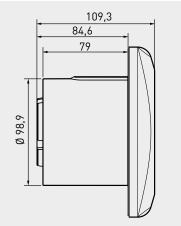
^{*} Sound pressure level measured at 3 m at free air conditions. ** SILENT/CT-12/6.

PERFORMANCE CURVE



DIMENSIONS (mm)







GSA-100 Flexible aluminium ducting.



GRA-75 Aluminium exterior grille.



FIXED SHUTTER AND TELESCOPIC DUCT (200 to 420 mm).



CX-80/125 Worm drive ducting clip.



PER-100W Back draft shutter.

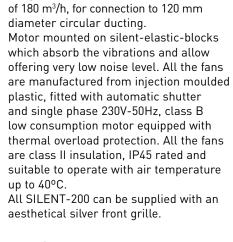


WINDOW KIT 100 Accessory to allow SILENT-100 in a window.

BATHROOM EXTRACT FANS **SILENT-200 Series**







Range of axial extractors with airflow rates







Back draft shutter To prevent air entry and limit heat leakage when the extractor is not operating. It opens due to the pressure of the air.



Silent-block Motor mounted on "Silentelastic-block" to prevent vibration and noise transmission.



SILENT-200



USUAL EXTRACTOR

Quiet operation

In usual extract fans the vibrations are transmitted to the surrounding areas while in SILENT extractor fans the vibrations are absorbed by the Silent Blocks.



The SILVER versions are supplied with an aesthetical silver front grille.

www.solerpalau.com Bathroom and toilet extract SILENT

SILENT-200 Series



MODEL FEATURES

| | CZ | CRZ | CHZ |
|-----------------------------------|------|------|------|
| PILOT LIGHT | • | • | • |
| BACKDRAFT SHUTTER | • | • | • |
| ADJUSTABLE RUN-ON-TIMER (1-30MIN) | | • | • |
| ADJUSTABLE HUMIDISTAT | | | • |
| BALL BEARINGS | • | • | • |
| WIRING DIAGRAM* | 2, 3 | 4, 5 | 1, 4 |

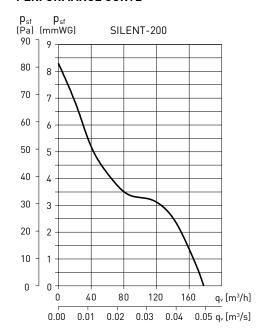
 $[\]ensuremath{^{*}}$ See section of Wiring Diagrams.

TECHNICAL CHARACTERISTICS

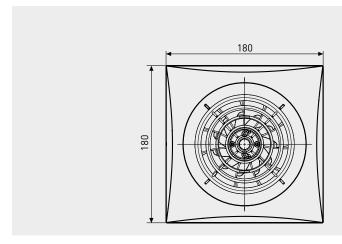
| Model | Speed (rpm) | Abs. power at free discharge (W) | Voltage (V) 50 Hz | Sound pressure level* (dB(A)) | Airflow at free discharge (m³/h) | Insulation / IP | Ø duct (mm) | Weight (kg) |
|------------|----------------|----------------------------------|-------------------------|--|---|--------------------|-------------------|----------------|
| SILENT-200 | 2350 | 16 | 230 | 33 | 180 | Class II / IP45 | 120 | 0,77 |

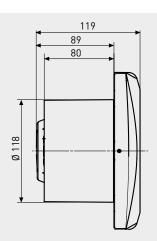
 $[\]ensuremath{^{*}}$ Sound pressure level measured at 3 m at free air conditions.

PERFORMANCE CURVE



DIMENSIONS (mm)







GSA-150 Flexible aluminium ducting.



GRA-100 GRI-125Aluminium exterior grille.



CX-125/215Worm drive ducting clip.



PER-125WBack draft shutter.



WINDOW KIT 200 Accessory to allow SILENT-200 in a window.

SILENT-300 and SILENT-300 PLUS Series







The SILVER versions are supplied with an aesthetical silver front grille.

Range of axial extractors with airflow rates of 280 m³/h, for connection to 150 mm diameter circular ducting.

Motor mounted on silent-elastic-blocks (SILENT-300) which absorb the vibrations and allow offering very low noise level. All the fans are manufactured from injection moulded plastic, fitted with automatic shutter and single phase 230V-50Hz, class B low consumption motor equipped with thermal overload protection. All the fans are class II insulation, IP45 rated and suitable to operate with air temperature up to 40°C. Version SILENT-300 PLUS for increased performance.

All SILENT-300 can be supplied with an aesthetical silver front grille.







Back draft shutter

To prevent air entry and limit heat leakage when the extractor is not operating. It opens due to the pressure of the air.



Silent-blocks

Motor mounted on "Silent-elastic-block" to prevent vibration and noise transmission. (SILENT-300)



Quiet operation

In usual extract fans the vibrations are transmitted to the surrounding areas while in SILENT extractor fans the vibrations are absorbed by the Silent Blocks.



USUAL EXTRACTOR

www.solerpalau.com Bathroom and toilet extract SILENT

SILENT-300 and SILENT-300 PLUS Series



MODEL FEATURES

| | CZ | CRZ | CHZ |
|-----------------------------------|------|------|------|
| PILOT LIGHT | • | • | • |
| BACKDRAFT SHUTTER | • | • | • |
| ADJUSTABLE RUN-ON-TIMER (1-30MIN) | | • | • |
| ADJUSTABLE HUMIDISTAT | | | • |
| BALL BEARINGS | • | • | • |
| WIRING DIAGRAM* | 2, 3 | 4, 5 | 1, 4 |

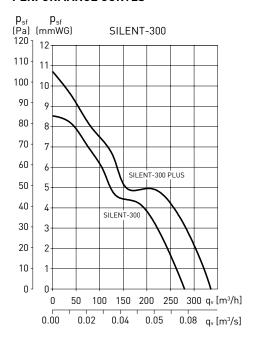
^{*} See section of Wiring Diagrams.

TECHNICAL CHARACTERISTICS

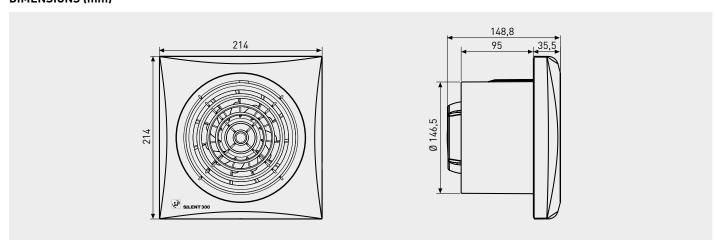
| Model | Speed (rpm) | Abs. power at free discharge (W) | Voltage (V) 50 Hz | Sound pressure level* (dB(A)) | Airflow at free discharge (m³/h) | Insulation / IP | Ø duct (mm) | Weight (kg) |
|-----------------|----------------|----------------------------------|-------------------------|--|---|--------------------|-------------------|----------------|
| SILENT-300 | 1700 | 29 | 230 | 32 | 280 | Class II / IP45 | 150 | 1,25 |
| SILENT-300 PLUS | 2000 | 21 | 230 | 36 | 320 | Class II / IP45 | 150 | 1,65 |

^{*} Sound pressure level measured at 3 m at free air conditions.

PERFORMANCE CURVES



DIMENSIONS (mm)





GSA-150 Flexible aluminium ducting.



GRA-150 Aluminium exterior grille.



REBSingle phase electronic speed controllers.



CX-125/215Worm drive ducting clip.



PER-160W Back draft shutter.